

Web Security and You

By: Eli White

CTO & Founding Partner: musketeers.me

Managing Editor & Conference Chair: php[architect]





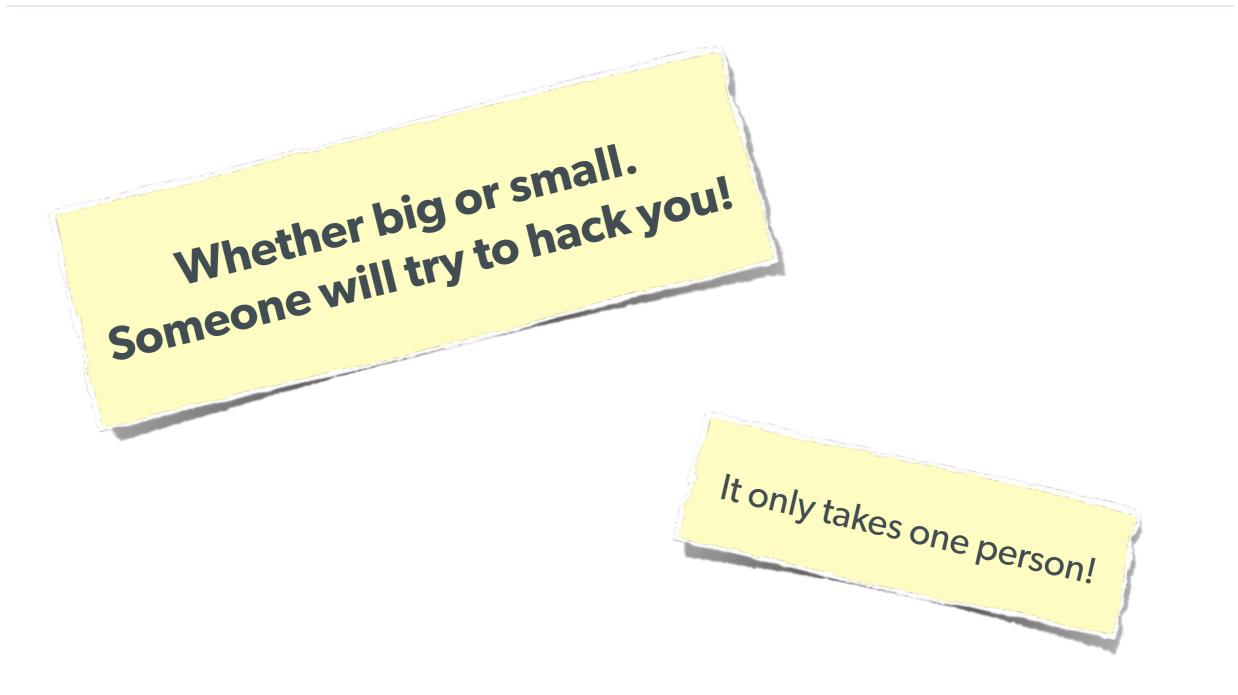
eliw.com - @eliw

About Security

Do we really need to worry about this?



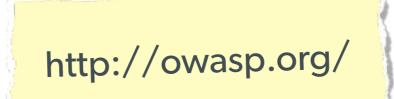
Security? Bah!

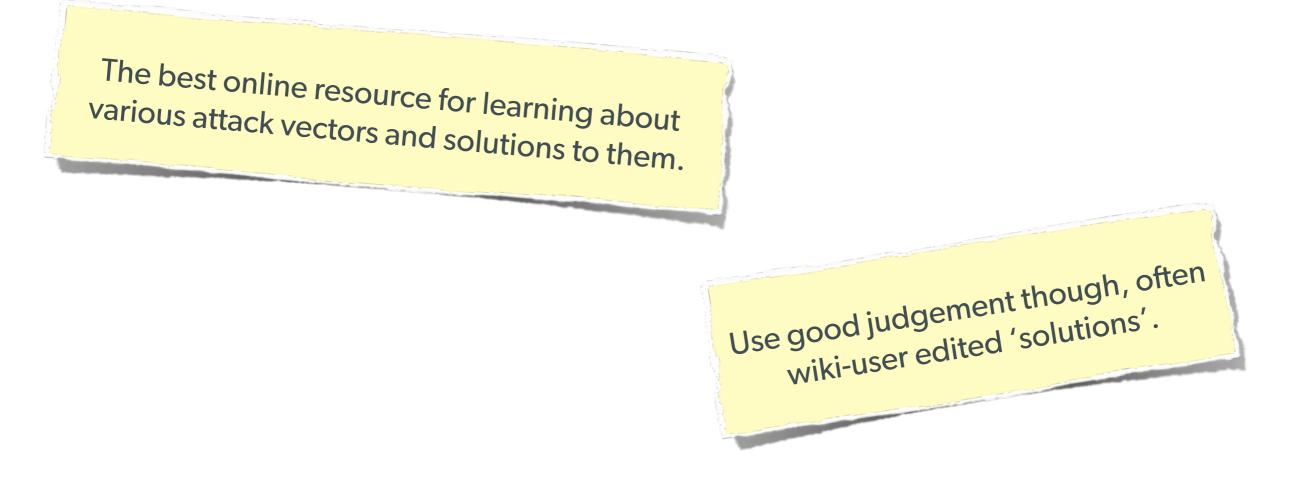






The Open Web Application Security Project









Stupid Programmer Errors

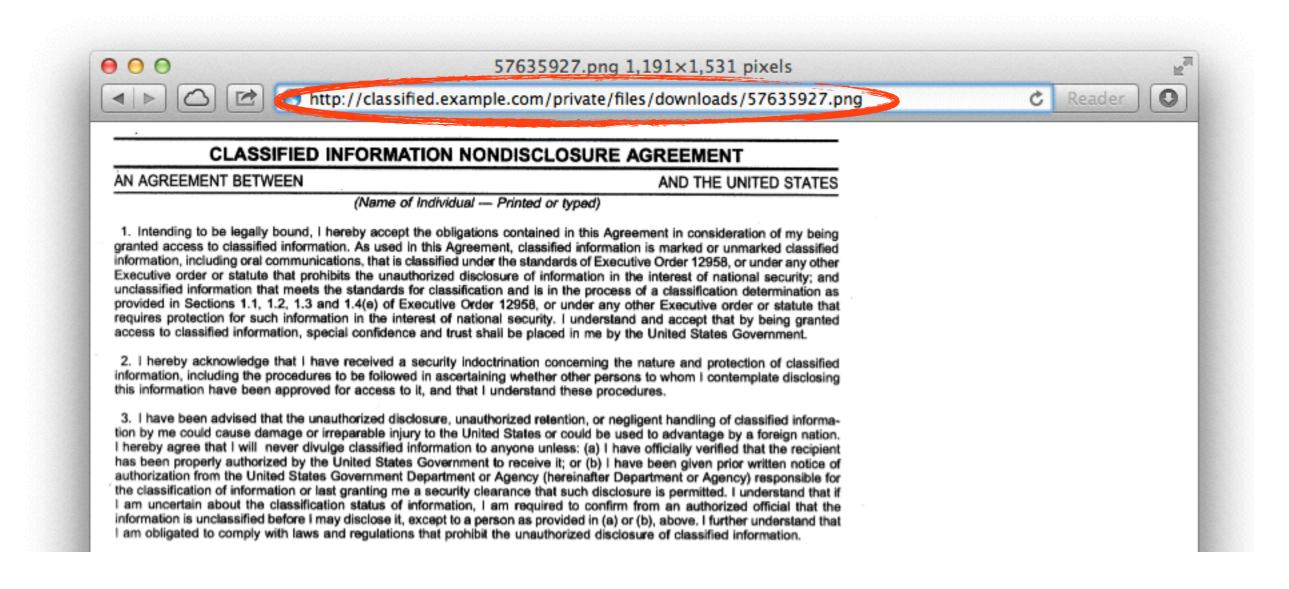
Let's clear the air on these first ...



5 Web Security and You - Eli White - SkiPHP - January 18th, 2014

Unchecked Permissions

Direct URL access to a protected file





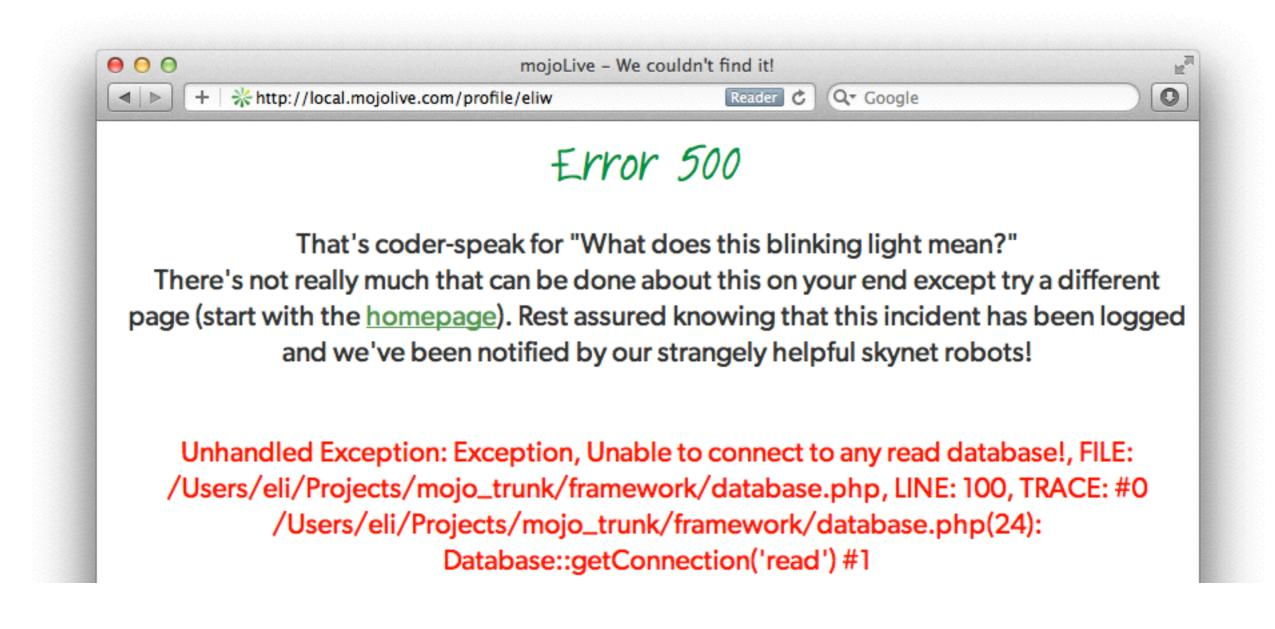
Unchecked Permissions

Ability to URL-hack to access unauthorized data.

		Online - My Accounts		
	https://mybank.com/Acc	unt/1234-5678-6677-3	344	C Reader
MyBANK			MyBA	NK.com Contact Us I
My Accounts	Payments & Transfers	Customer Cent	ter	
Welcome ELLI	OTT WHITE			🖂 (4) Secure Me
x@eliw.com Last logged	I on at 6:48 PM ET on 06/22/20:	13		
CREDIT CARD (.3344)			
Account Summar	_			
Current balance ⁺		\$0.00	See activity	/
Payment due date		07/07/2013	See statem	ents
Minimum paymen	t due 🛙	\$0.00	Pay credit of	ard
Ralance last state	ment	¢0.00		

Information leaks

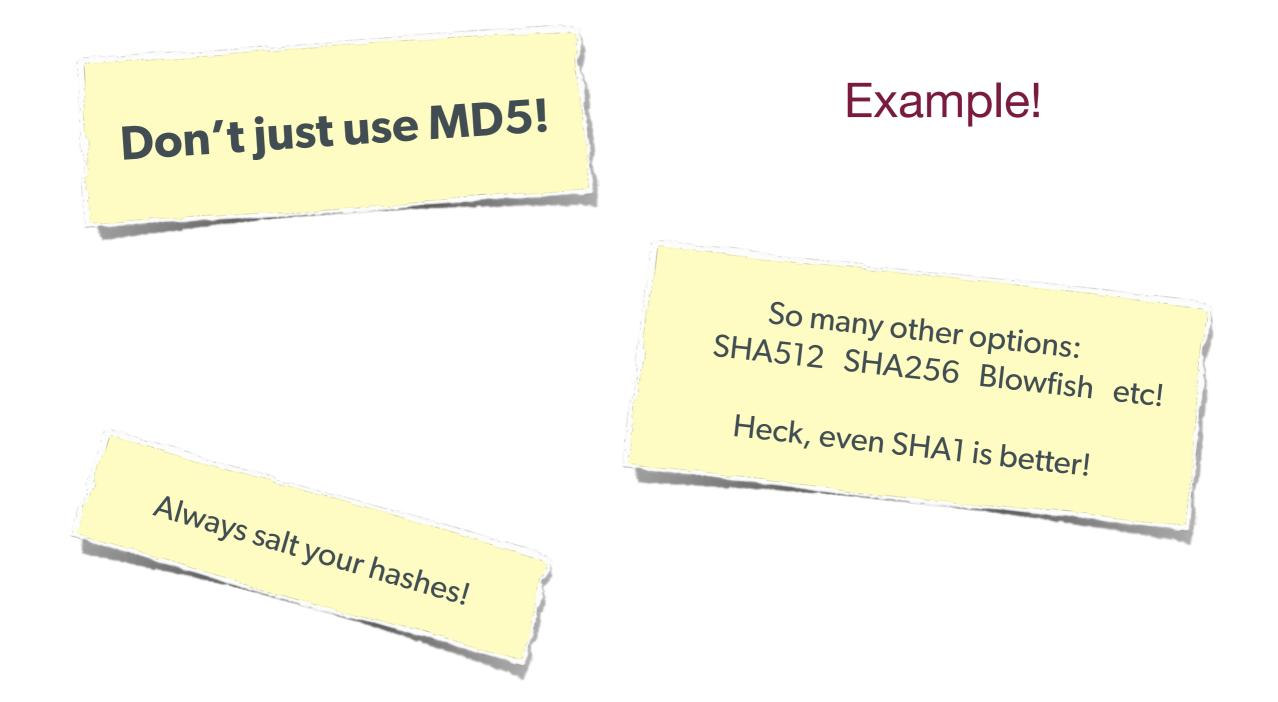
Specifically: Visible Error Handling







Low Security Hashes (Encryption)





Various Attack Vectors

Now moving on to true 'attacks' ...



10 Web Security and You - Eli White - SkiPHP - January 18th, 2014

SQL Injection

A user having the ability to send data that is directly interpreted by your SQL engine.

The Security Hole:

```
$pdo->query("SELECT * FROM users
WHERE name = '{$_POST['name']}' AND pass = '{$_POST['pass']}'");
```

The Attack:

```
$_GET['name'] = "' or 1=1; //";
```



SQL Injection

A user having the ability to send data that is directly interpreted by your SQL engine.

The Solution:

```
$query = $pdo->prepare("SELECT * FROM users WHERE name = ? AND pass = ?");
$query->execute(array($_POST['name'], $_POST['pass']));
```

or

```
$name = $pdo->quote($_POST['name']);
$pass = $pdo->quote($_POST['pass']);
$pdo->query("SELECT * FROM users WHERE name = {$name} AND pass = {$pass}");
```



Other Injection

Command Injection:

The user being able to inject code into a command line.

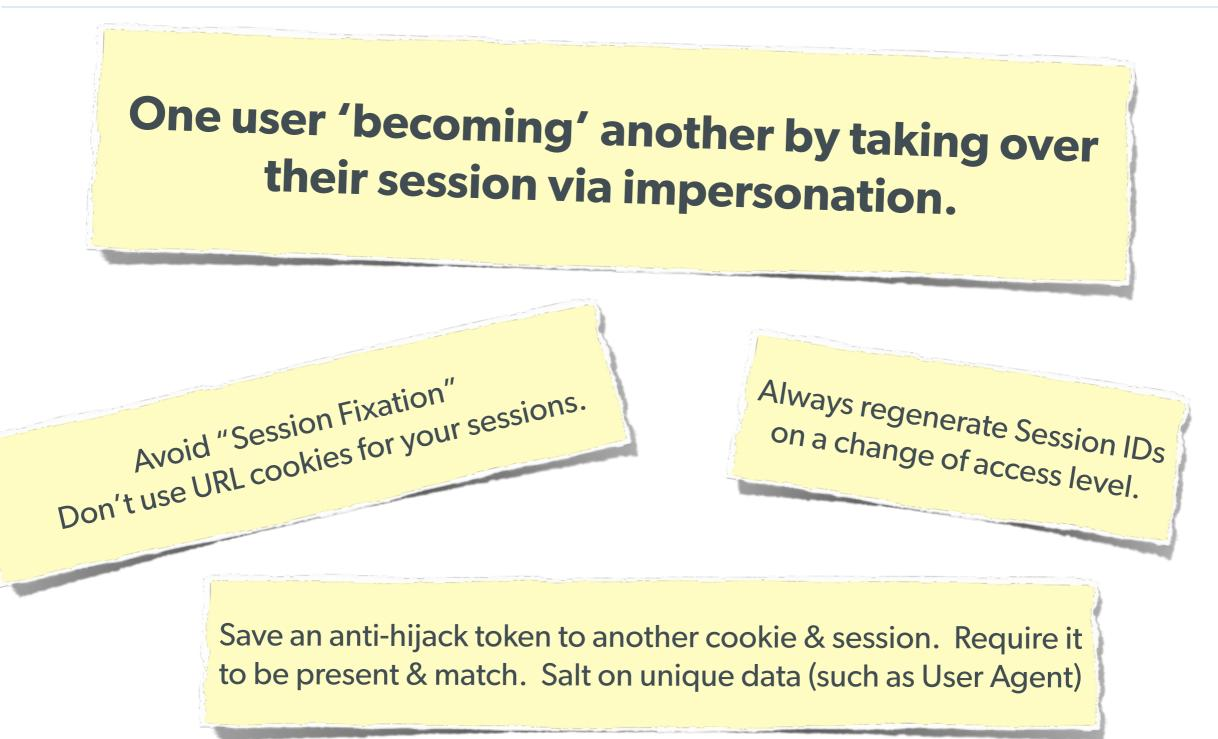
Unchecked File Uploads:

The user being allowed to upload an executable file.

Code Injection: User being able to directly inject code. (DON'T USE EVAL!)



Session Hijacking





Session Fixation

A user being able to provide a known session ID to another user.

The Attack:





Session Fixation (Take 2)

Protect from more complicated fixation attacks, by regenerating sessions on change of access level.

The Solution:

```
session_start();
if ($user->login($_POST['user'], $_POST['pass'])) {
    session_regenerate_id(TRUE);
}
```

and

```
session_start()
$user->logout();
session_regenerate_id(TRUE);
```



Session Anti-Hijack Measures

Finally use anti-hijack measures to ensure user is legit

The Solution:

Not a few lines of code. Store whatever unique you can about this user/browser combination and verify it hasn't changed between loads.

Note that IP changes or can be shared. As happens with most other headers too.



Session Anti-Hijack Measures

```
private function _sessionStart() {
    session_start();
    if (!empty($_SESSION)) { // Session not empty, verify:
        $token = $this->_hijackToken();
        $sh = empty($_SESSION['hijack']) ? NULL : $_SESSION['hijack'];
        $ch = empty($_COOKIE['data']) ? NULL : $_COOKIE['data'];
        if (!$sh || !$ch || ($sh != $ch) || ($sh != $token)) { // Hijacked!
            session_write_close();
            session_id(md5(time()));
            session_start();
            setcookie('data', 0, -172800);
            header("Location: http://www.example.com/");
    } else { // Empty/new session, create tokens
        $_SESSION['started'] = date_format(new DateTime(), DateTime::ISO8601);
        $_SESSION['hijack'] = $this->_hijackToken();
        setcookie('data', $_SESSION['hijack']);
}
private function _hijackToken() {
    $token = empty($_SERVER['HTTP_USER_AGENT']) ? 'N/A' : $_SERVER['HTTP_USER_AGENT'];
    $token .= '| Hijacking is Bad mmmkay? |'; // Salt
    $token .= $_SESSION['started']; // Random unique thing to this session
    return sha1($token);
}
```



XSS (Cross Site Scripting)



Many ways this attack can come in, but in all cases: **Everything** from a user is suspect (forms, user-agent, headers, etc) When fixing, escape to the situation (HTML, JS, XML, etc) **FIEO** (Filter Input, Escape Output)

Don't forget about rewritten URL strings!





XSS - Reflected XSS

Reflected XSS Directly echoing back content from the user

The Security Hole:

Thank you for your submission: <?= \$_POST['first_name'] ?>

The Attack:

First Name: <script>alert('XSS')</script> Submit



XSS - Reflected XSS

Reflected XSS

Directly echoing back content from the user

The Solution (HTML):

\$name = htmlentities(\$_POST['first_name'], ENT_QUOTES, 'UTF-8', FALSE);

The Solution (JS):

The Solution (XML):



XSS - Stored XSS

Stored XSS You store the data, then later display it

The Security Hole:

```
<?php
$query = $pdo->prepare("UPDATE users SET first = ? WHERE id = 42");
$query->execute(array($_POST['first_name']));
?>
[...]
<?php
$result = $pdo->query("SELECT * FROM users WHERE id = 42");
$user = $pdo->query("SELECT * FROM users WHERE id = 42");
$user = $result->fetchObject();
?>
Welcome to <?= $user->first ?>'s Profile
```





XSS - Stored XSS

Stored XSS You store the data, then later display it

The Solution (HTML):

\$name = htmlentities(\$user->first, ENT_QUOTES, 'UTF-8', FALSE);

The Solution (JS):

The Solution (XML):







XSS - DOM XSS

DOM XSS

What happens in JavaScript, stays in JavaScript

The Security Hole:

```
<script>
$('#verify').submit(function() {
    var first = $(this).find("input[name=first]").val();
    $(body).append("Thanks for the submission: " + first + "");
    return false;
});
</script>
```





XSS - DOM XSS

DOM XSS

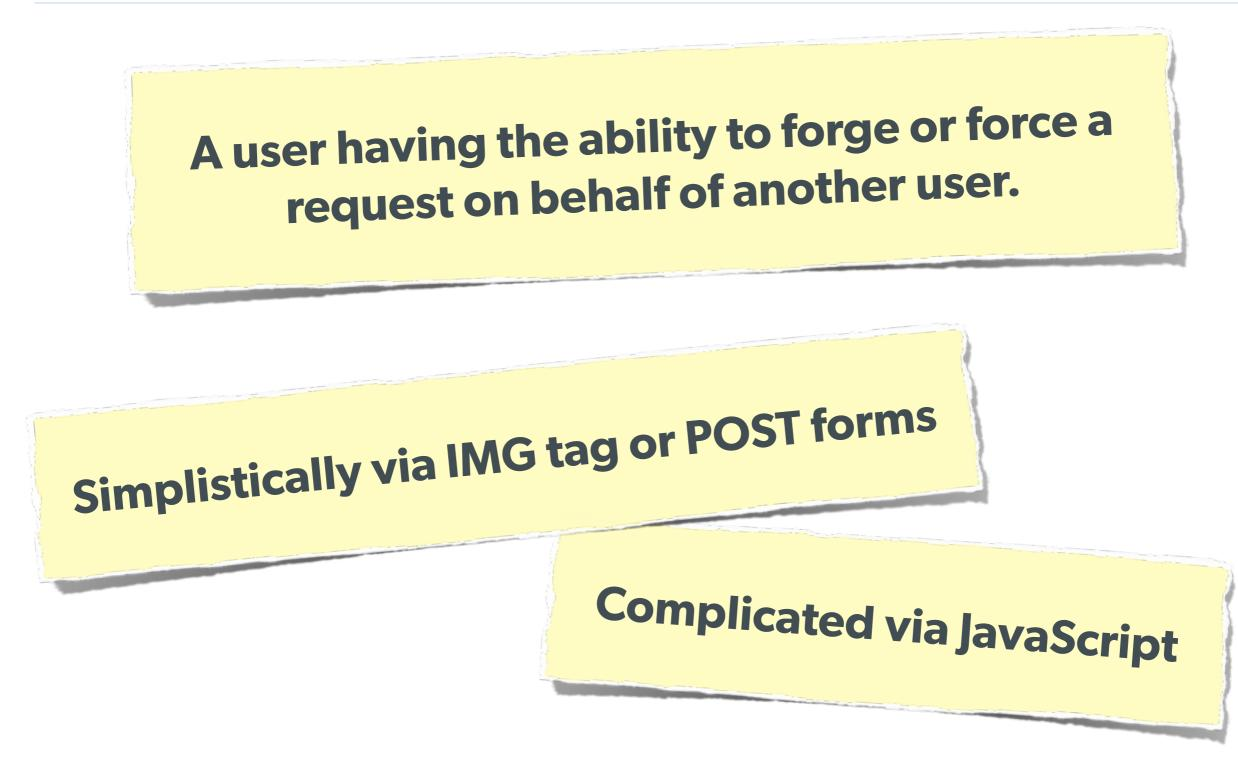
What happens in JavaScript, stays in JavaScript

The Solution (Simple):

```
{script> Example!
function escapeHTML(str) {
    str = str + ""; var out = "";
    for (var i=0; i <str.length; i++) {
        if (str[i] === '<') { out += '&lt;'; }
        else if (str[i] === '>') { out += '&gt;'; }
        else if (str[i] === "") { out += '&guot;'; }
        else if (str[i] === "") { out += '&guot;'; }
        else { out += str[i]; }
    }
    return out;
}
Couse this: https://github.com/chrisisbeef/jquery-encoder/
```











A user having the ability to forge or force a request on behalf of another user.

The Attack:

```
<img width="1" height="1"
    src="http://quackr.example.com/quackit?msg=CSRF+Attacks+Rock!" />
```

or

```
<script>
$.post({
    url: 'http://quackr.example.com/quackit',
    data: { msg: 'CSRF Attacks Rock!'}
});
</script>
```





} ?>





The Solution (on submission):

```
<?php
$token = empty($_SESSION['token']) ? false : $_SESSION['token'];
$expires = empty($_SESSION['tExpires']) ? false : $_SESSION['tExpires'];
$check = empty($_POST['token']) ? false : $_POST['token'];

if ($token && ($token == $check) && ($expires > time())) {
    // SUCCESS - Process the form
} else {
    // FAILURE - Block this:
    header('HTTP/1.0 403 Forbidden');
    die;
}
```









Clickjacking

00		clickjack		R <u>w</u>
◄ ► + 6 http://	//evil.example.com/	Ç	Q- Google	
Clickjacking	Example			
• •	-			
Welcome to my	nifty website!			
Why don't you o	lick:			
why don't you (My Button			
	00		quackr.html	
	Quackr	ample.com/		C Q- Google
	WACKI			
	What's on your mind?			
	I love Eli's Talk! Quack It!			
	iframe {	opacity: Q }		



Clickjacking - Solution 1




The Solution:

header('X-Frame-Options: DENY');

or

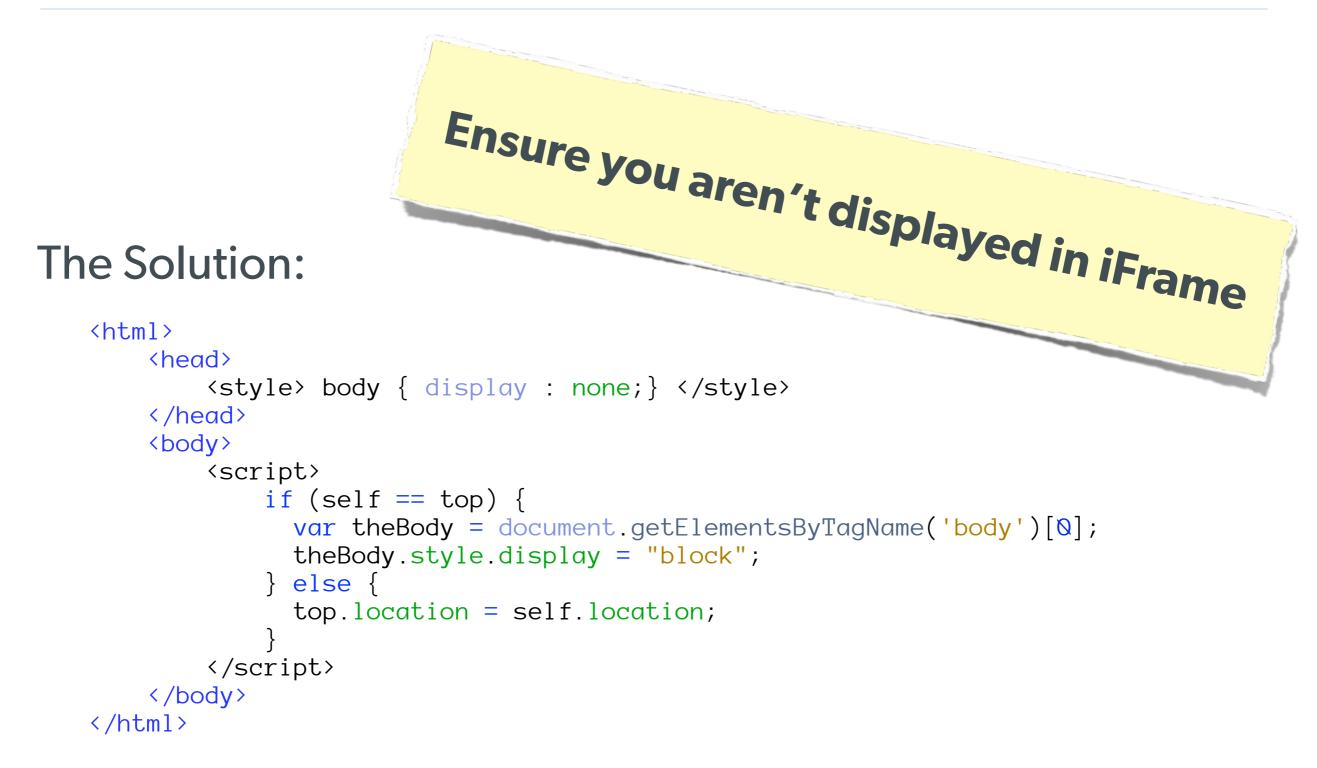
header('X-Frame-Options: SAMEORIGIN');



32 Web Security and You - Eli White - SkiPHP - January 18th, 2014



Clickjacking - Solution 2





Brute Force Attacks (Password)

Really only two primary defenses:



34







Brute Force Attacks (CAPTCHA)



On the Form:





Brute Force Attacks (CAPTCHA)

On the Server:

```
<?php
require_once('recaptchalib.php');
$check = recaptcha_check_answer(
    "YOUR-PRIVATE-KEY", $_SERVER["REMOTE_ADDR"],
    $_POST["recaptcha_challenge_field"], $_POST["recaptcha_response_field"]);
if (!$check->is_valid) {
    die("INVALID CAPTCHA");
} else {
    // Yay, it's a human!
?>
                    https://developers.google.com/recaptcha/docs/php
```



Brute Force Attacks (Rate Limit)

Only allow so many fails per IP

The Solution:

37





Server Level Security

Now moving on to true 'attacks' ...



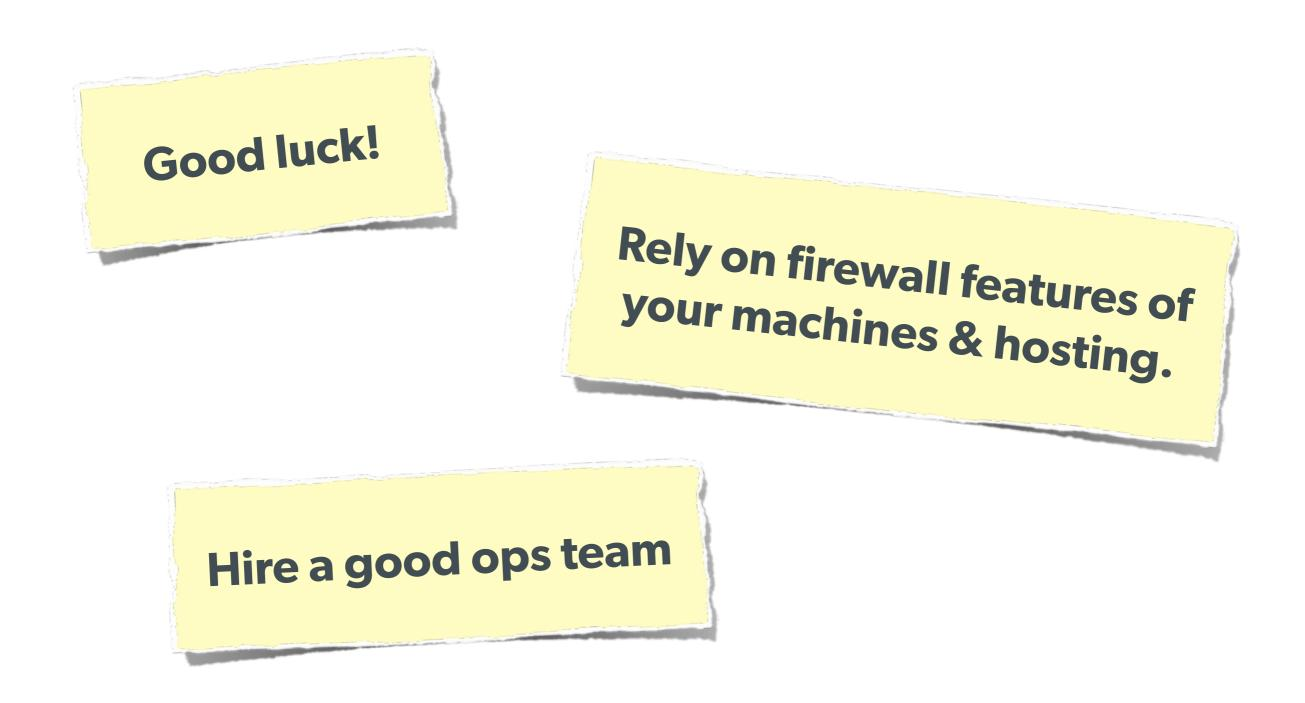
Keep Your Stack Patched








DDOS & Similar Attacks






Man in the Middle





Man in the Middle



The Solution: Use SSL



Tips for Recovery

Wait, you just got a 2am phone call?



Logging

You can't react, if you don't know what happened!

Log everything you can:

- Failed SQL queries
- Detected hijack attempts
- Code (PHP) errors
- Failed server connections



Plans of Action





Brief Commercial Interruption...



46 Iterators, ArrayAccess & Countable, Oh My! - Eli White - SkiPHP - January 17th, 2014

Back in Print!







Orange ElePHPant Kickstarter!



http://phpa.me/elePHPant

48 Iterators, ArrayAccess & Countable, Oh My! - Eli White - SkiPHP - January 17th, 2014





For this presentation & more: http://eliw.com/

Twitter: @eliw

php[architect]: http://phparch.com/
 musketeers: http://musketeers.me/

Rate this talk! https://joind.in/10455



